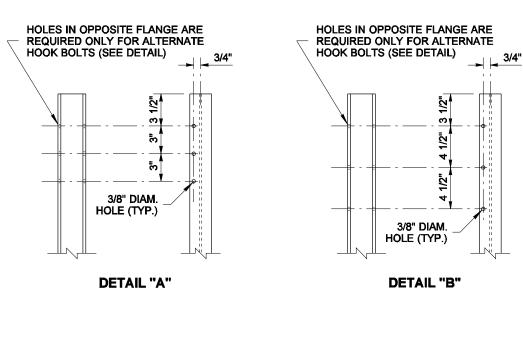
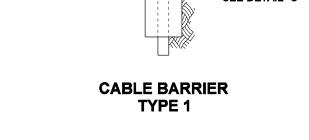


HOOK BOLT (TYP.) - (SEE DETAIL) SEE DETAIL "B"

80

SEE DETAIL "C"









TOP AND

TYP.

8" × 24" × 1/4" PLATE

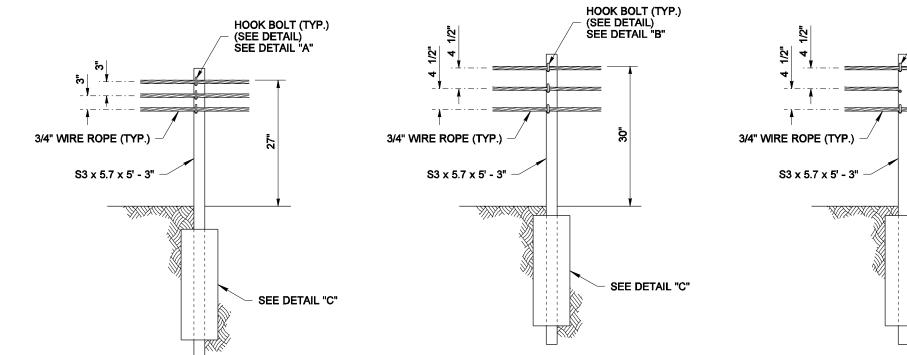
BOTTOM CORNERS MAY

BE CLIPPED 2" × 2" TO AID DRIVING

OPTIONAL 3/4" DIAM. HOLE FOR HANDLING DURING GALVANIZING

DETAIL "C"

BOTTOM 1/4 2 3/8



		<mark>⊲</mark> 1/16" TO 1/8"	
S3 × 5.7 − 5/16" HEX NUT −		5/16" × 2 3/4" × ROUND BEND 5/16" HEX BACKIN APPROVED SHOL	HOOK BOLT IG OR
-		DK BOLT DETAIL 1/16" TO 1/8" 5/16" × 4 1/2" × ROUND BEND 4 1/2"	
ALTERNATE HOOK BOLT DETAIL			
		EXPIRES JULY 24, 2004	
		CABLE BARRIEF	
SHEET 1 OF 1 SHEET			
		APPROVED FOR PUBLICATION Harold J. Peterfeso	05-20-04
5 "A" & "B", REMOVED DIM. TO TOP OF PLATE	MS	STATE DESIGN ENGINEER DATE	
REVISION	BY	Washington State Department of Tran	sportation